

MAGNITOGORSK IRON AND STEEL WORKS



December 2006

Important Notice



THESE MATERIALS ARE BEING SUPPLIED TO YOU SOLELY FOR YOUR INFORMATION AND FOR USE AT THE PRESENTATION TO INVESTORS AND ANALYSTS. THE PRESENTATION AND THESE MATERIALS MAY NOT BE REPRODUCED, REDISTRIBUTED OR PASSED ON, DIRECTLY OR INDIRECTLY, TO ANY OTHER PERSON OR PUBLISHED, IN WHOLE OR IN PART, BY ANY MEDIUM OR FOR ANY PURPOSE.

NEITHER THESE MATERIALS NOR THE PRESENTATION CONSTITUTE OR FORM PART OF ANY OFFER OR INVITATION TO SELL OR ISSUE, OR ANY SOLICITATION OF ANY OFFER TO PURCHASE OR SUBSCRIBE FOR, OR ANY OFFER TO UNDERWRITE OR OTHERWISE ACQUIRE ANY SHARES IN THE COMPANY OR ANY OTHER SECURITIES NOR SHALL THEY OR ANY PART OF THEM NOR THE FACT OF THEIR DISTRIBUTION OR COMMUNICATION FORM THE BASIS OF, OR BE RELIED ON IN CONNECTION WITH, ANY CONTRACT, COMMITMENT OR INVESTMENT DECISION IN RELATION THERETO.

THE INFORMATION INCLUDED IN THIS PRESENTATION MAY BE SUBJECT TO UPDATING, COMPLETION, REVISION AND AMENDMENT AND SUCH INFORMATION MAY CHANGE MATERIALLY. NO PERSON IS UNDER ANY OBLIGATION TO UPDATE OR KEEP CURRENT THE INFORMATION CONTAINED IN THE PRESENTATION AND THESE MATERIALS AND ANY OPINIONS EXPRESSED IN RELATION THERETO ARE SUBJECT TO CHANGE WITHOUT NOTICE.

NEITHER THESE MATERIALS NOR THIS PRESENTATION IS AN OFFER OF SECURITIES FOR SALE IN RUSSIA, THE UNITED STATES OR IN ANY OTHER JURISDICTION. SECURITIES OF THE COMPANY WILL NOT BE REGISTERED UNDER THE U.S. SECURITIES ACT OF 1933, AS AMENDED, AND MAY NOT BE OFFERED OR SOLD IN THE UNITED STATES ABSENT REGISTRATION OR AN EXEMPTION FROM REGISTRATION. THERE WILL BE NO PUBLIC OFFER OF SECURITIES OF THE COMPANY IN THE UNITED STATES. NO SECURITIES OF THE COMPANY WILL BE REGISTERED UNDER THE APPLICABLE SECURITIES LAWS OF ANY STATE OR JURISDICTION OF CANADA OR JAPAN. THIS PRESENTATION SHOULD NOT BE SENT, TRANSMITTED OR OTHERWISE DISTRIBUTED IN, INTO OR FROM, THE UNITED STATES, CANADA, AUSTRALIA OR JAPAN.

THIS PRESENTATION INCLUDES FORWARD-LOOKING STATEMENTS THAT REFLECT THE COMPANY'S INTENTIONS, BELIEFS OR CURRENT EXPECTATIONS. FORWARD-LOOKING STATEMENTS INVOLVE ALL MATTERS THAT ARE NOT HISTORICAL FACT. THE COMPANY HAS TRIED TO IDENTIFY THOSE FORWARD-LOOKING STATEMENTS BY USING THE WORDS "MAY", "WILL", "WOULD", "SHOULD", "EXPECT", "INTEND", "ESTIMATE", "ANTICIPATE", "PROJECT", "BELIEVE", "SEEK", "PLAN", "PREDICT", "CONTINUE" AND SIMILAR EXPRESSIONS OR THEIR NEGATIVES. SUCH STATEMENTS ARE MADE ON THE BASIS OF ASSUMPTIONS AND EXPECTATIONS WHICH, ALTHOUGH THE COMPANY BELIEVES THEM TO BE REASONABLE AT THIS TIME, MAY PROVE TO BE ERRONEOUS.

THESE FORWARD-LOOKING STATEMENTS ARE SUBJECT TO RISKS, UNCERTAINTIES AND ASSUMPTIONS AND OTHER FACTORS THAT COULD CAUSE THE COMPANY'S ACTUAL RESULTS OF OPERATIONS, FINANCIAL CONDITION, LIQUIDITY, PERFORMANCE, PROSPECTS OR OPPORTUNITIES, AS WELL AS THOSE OF THE MARKETS IT SERVES OR INTENDS TO SERVE, TO DIFFER MATERIALLY FROM THOSE EXPRESSED IN, OR SUGGESTED BY, THESE FORWARD-LOOKING STATEMENTS. IMPORTANT FACTORS THAT COULD CAUSE THOSE DIFFERENCES INCLUDE, BUT ARE NOT LIMITED TO: CHANGING BUSINESS OR OTHER MARKET CONDITIONS, GENERAL ECONOMIC CONDITIONS IN RUSSIA, THE EUROPEAN UNION, THE UNITED STATES AND ELSEWHERE, AND THE COMPANY'S ABILITY TO RESPOND TO TRENDS IN THEIR INDUSTRY. ADDITIONAL FACTORS COULD CAUSE ACTUAL RESULTS, PERFORMANCE OR ACHIEVEMENTS TO DIFFER MATERIALLY. THE COMPANY AND EACH OF ITS DIRECTORS, OFFICERS, EMPLOYEES AND ADVISORS EXPRESSLY DISCLAIM ANY OBLIGATION OR UNDERTAKING TO RELEASE ANY UPDATE OF OR REVISIONS TO ANY FORWARD-LOOKING STATEMENTS IN THIS PRESENTATION AND THESE MATERIALS AND ANY CHANGE IN EVENTS, CONDITIONS OR CIRCUMSTANCES ON WHICH THESE FORWARD-LOOKING STATEMENTS AND ANY CHANGE IN EVENTS, CONDITIONS OR CIRCUMSTANCES ON WHICH THESE FORWARD-LOOKING STATEMENTS ARE BASED, EXCEPT AS REQUIRED BY APPLICABLE LAW OR REGULATION.

BY ATTENDING THIS PRESENTATION OR BY ACCEPTING ANY COPY OF THE MATERIALS PRESENTED, YOU AGREE TO BE BOUND BY THE FOREGOING LIMITATIONS.





Key Strengths

Development Strategy

Key Financial Indicators

MMK Overview



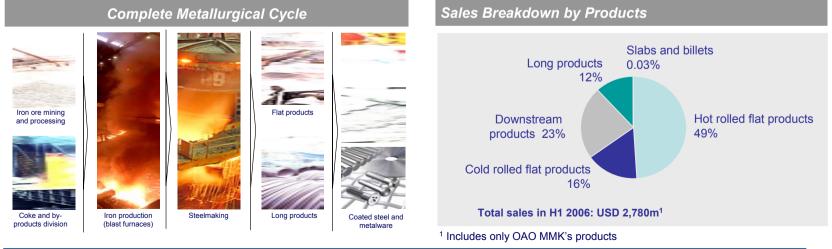
Brief Description and Key indicators

- ✓ MMK is one of the largest steelmaking companies in Russia and is ranked among the top 20 leading world steel producers
- ✓ In 2005 MMK produced 11.4m tons of crude steel and 10.2m tons of finished products
- ✓ Consolidated revenues in 2005 amounted to US\$5.4bn, EBITDA – US\$1.5bn
- ✓ MMK offers the broadest range of steel products in Russia and CIS which are supplied to various destinations, with highest share of value added products compared to Russian peers

Key Operational and Financial Highlights

	2005	H1 05	H1 06
Steel, tons mln	11.4	5.5	5.9
Steel products, tons mln	10.2	4.9	5.4
Sales, US\$ mln	5,380	2,695	2,780
EBITDA, US\$ mln	1,511	819	785
EBITDA Margin, %	28.1%	30.4%	28.2%
Net Income, US\$ mIn	947	523	588
Net Margin, %	17.6%	19.3%	21.2%

Source: US GAAP



Overview

Key Strengths

Strategy

Finance

Geographical Location





- ✓ Relatively close to raw materials base
- ✓ Close to domestic customers (50% of MMK's domestic sales are shipped within 500 km radius)
- Favorable location: the Ural industrial region has the highest steel consumption in Russia
- Planned and announced investments in production and transportation of oil and gas determine further development of pipe industry

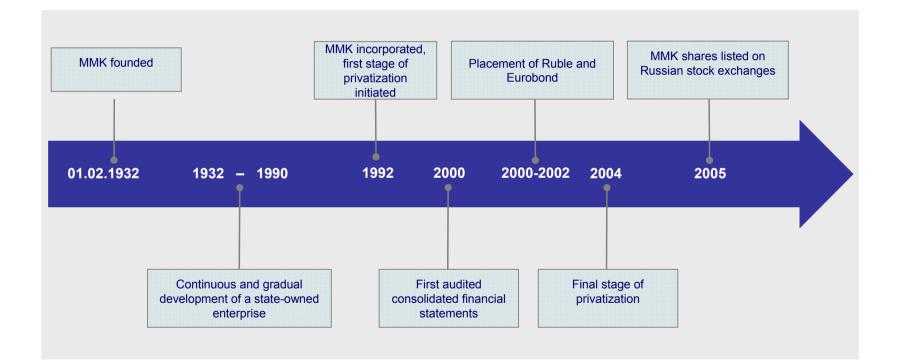
Overview

Key Strengths



MMK Corporate Development







Company Overview

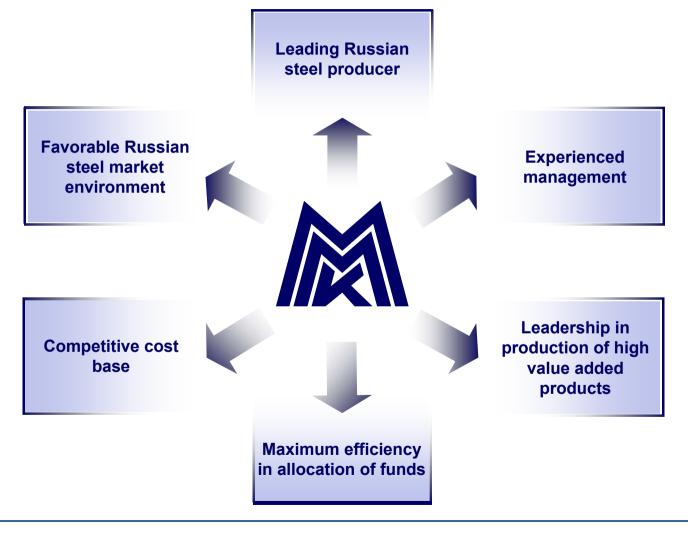


• Development Strategy

Key Financial Indicators

Key Strengths





Overview

Key Strengths

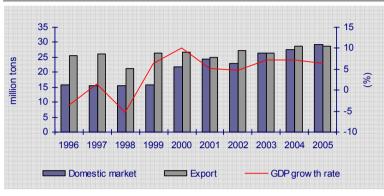
Strategy

Finance

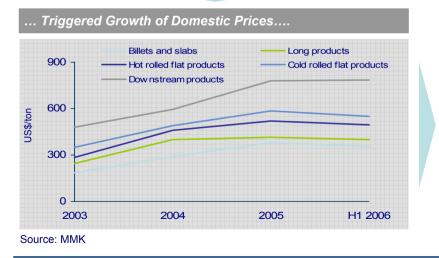
Favorable Environment of Russian Steel Market



Economic Growth and Increase in Domestic Steel Consumption...

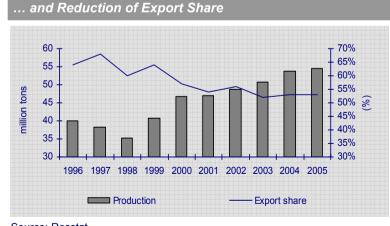


Source: Rosstat



Comments

- ✓ Almost 100% of domestic demand is met by Russian steelmakers
- ✓ Stable growth of GDP and metal-consuming industries drives steel demand and consumption in Russia
- ✓ As per Chermet, in H1 2006 rolled steel production in Russia increased by 5.8% y-o-y and amounted to 28.3m tones
- ✓ As per Company estimates, domestic steel consumption in Russia grew by 9% up to 15.1m tones in H1 2006



Source: Rosstat

Overview

Key Strengths

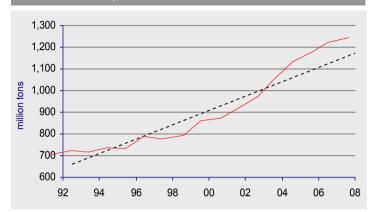
Strategy

Finance

Favorable Environment of Global steel market



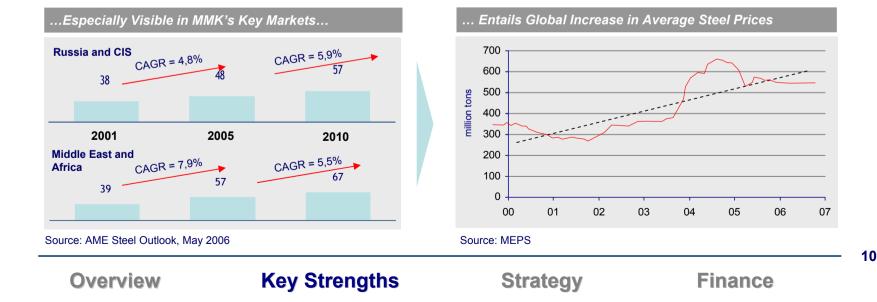
Global Consumption Growth...



Source: IISI, MEPS (dd. 03.03.2006)

Comments

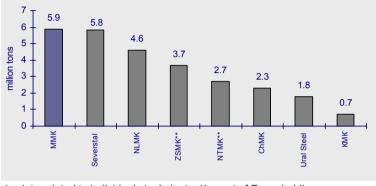
- ✓ In 2005 global steel consumption exceeded 1bn tons, while its production volumes increased by 6.1% and exceeded 1.1bn tons
- ✓ In H1 2006 global steel production amounted to 595,7m tones which is 7,9% higher compared to H1 2005
- ✓ As per IISI, MMK's key markets Russia/CIS, Middle East and Africa are among the fastest-growing in the world



Leading Russian Steel Producer...



Leading Russian Steel Producers in H1 2006*: Production Volumes



* - data related to individual steel plants ** - part of Evraz holding Source: Chermet

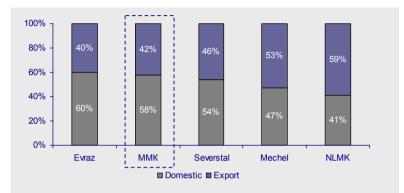
Share of MMK in Russian Steel Production in H1 2006



Source: Chermet

Key Strengths

Large share of domestic sales – well positioned to exploit the more favorable steel prices in Russia (2005)



Sources: companies' annual reports

Strategy

Comments

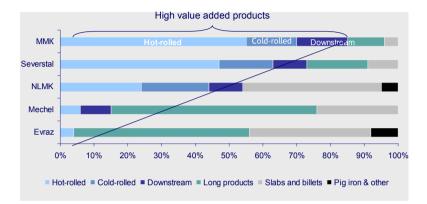
- ✓ MMK is one of the largest Russian steelmaking companies
- ✓ MMK's development strategy is focused on domestic market with sustainable growth of steel consumption. In 2005 the share of domestic sales amounted to 58%
- MMK is best positioned to benefit from potential growth of domestic demand:
 - geographical proximity to main customers
 - long-term relationships with key Russian steelconsuming companies

Finance

... Focused on High Value Added Products

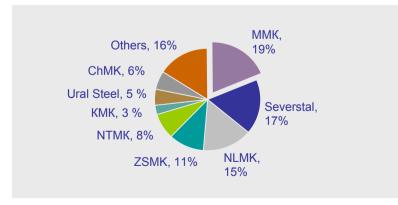


Highest Share of Value Added Products (2005)



Source: companies' annual statements

MMK's Share in Russian Rolled Products Output (H 1 2006)



Source: Chermet

Comments

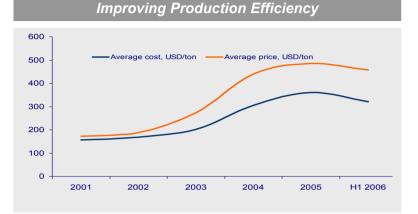
- MMK is focused on increasing production of cold rolled steel and downstream products and reducing the share of semi-finished steel
- MMK holds the leading market position in some value added products:
 - Tinplate in H1 2006 MMK shipped 107,000 tons to domestic market covering 67% of Russian demand for tinplate
 - Cold-formed sections MMK is one of the largest Russian producers of high strength sections; shipments in H1 2006 amounted to 81,000 tons representing 56% of the market
 - Galvanized steel in H1 2006 domestic sales of MMK's galvanized coils and sheets amounted to 193,000 tons which represents 25% of the market
 - Colour coated products in H1 2006 MMK's domestic sales amounted to 70,000 tons or 23% of the total color coated steel market

Overview

Key Strengths

Competitive Cost Position

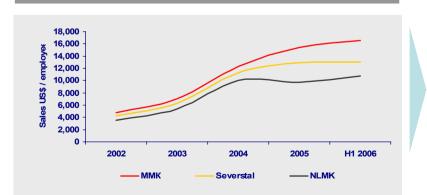




Source: MMK financial statements

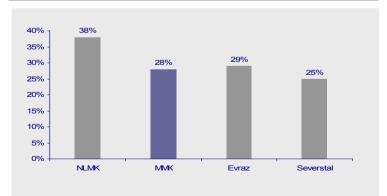
Cost Reduction Program

- ✓ MMK is one of the most efficient steel producers in the world
- ✓ Inspite of rising raw material prices, MMK managed to maintain competitive prices of its steel products with steel prices rising faster than MMK's production costs. MMK benefits from:
 - ✓ higher labour productivity comparing to other Russian steelmakers
 - ✓ extensive captive power generation capacity
 - ✓ large-scale utilization of waste gases and waste heat



High Labour Productivity

High EBITDA Margin (H1 2006)



Source: companies' financial statements

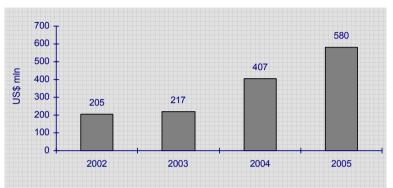
Source: Chermet

Overview

Key Strengths

Maximum Efficiency in Allocation of Funds





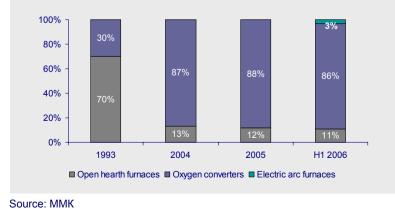
Large-Scale Investments in 2002 - 2005...

Successful Implementation of Modernization Program

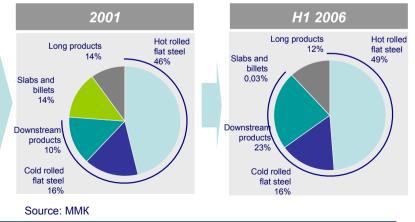
- ✓ MMK is one of the most efficient Russian steel producers and operates the most modern production facilities thanks to the extensive modernization program implemented in 1996 – 2005
- ✓ In the last 10 years MMK invested over US\$2bn which resulted in significant increase of production capacity and efficiency growth for all product types

Source: MMK US GAAP financial statements

... result in MMK Operating State-of-Art Production Facilities...



... and Producing an increasing proportion of Higher Value Added Products



Overview

Key Strengths

Strategy

Finance

Experienced Management Team





Victor F. Rashnikov President Experience at MMK – 39 years



Andrey A. Morozov Vice President for Corporate Affairs Experience at MMK – 32 years



- ✓ Successful track record of implementation of numerous complex projects
- ✓ Strategic vision to respond to market demands
- ✓ High standards of corporate governance



Igor V. Vier Vice President for Commerce Experience at MMK – 23 years



Marina A. Zhemchujeva Chief Accountant Experience at MMK – 25 years



Sergey V. Krivoschekov Vice President for Property Experience at MMK – 23 years



Guennady S. Senichev Vice President – MMK Executive Director Experience at MMK – 36 years



Rafkat S. Takhautdinov Vice President for Strategy Experience at MMK – 26 years



Vladimir I. Shmakov Vice President for Economics and Finance Experience at MMK – 23 years



Arkadiy V. Chernov Head of Administration Experience at MMK – 30 years

Key Strengths





Company Overview

Key Strengths



Key Financial Indicators

Key Strategic Objectives



MMK is focused on enhancing its long-term competitiveness in the world steel market

Increase of steel production and market share	 ✓ Increase of domestic sales and expansion into fast-growing international markets ✓ Establishment of long-term relationships with Russian customers
Targeted	✓ Further modernization of production facilities
investments for	✓ Focus on high value added products
efficiency	✓ Acquisition of assets in fast-growing international markets
improvement	 Maintaining moderate and conservative financial policy
	✓ Modernization of sinter, coke and pig iron production facilities (blast furnaces)
Further cost reduction and	✓ Implementation of energy projects
efficiency	✓ Establishment of cost control system
improvement	 ✓ Improvement of corporate governance principles
Secure supplies of	✓ Long-term contracts for supplies of iron ore materials, coking coal and scrap
raw materials	✓ Expansion of captive raw materials base
	 Establishment of integrated relationships with mining companies

Overview

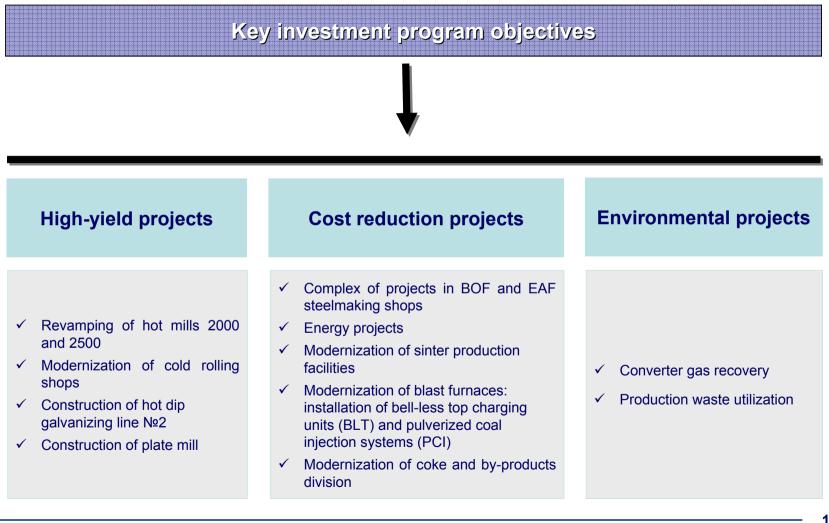
Key Strengths

Strategy

Finance

Strategy of Capacity Upgrade





Key Strengths

Strategy

Finance

Strategy of Raw Materials Supply



Iron ore	Coal	Scrap
Iron ore is purchased on the Russian and CIS markets under yearly contracts	Coal is purchased on the Russian and CIS markets under yearly contracts	99% of scrap is supplied by a strategic partner through a scrap-collecting network

Procurement Strategies for Major Raw Materials

- ✓ Entering into long-term agreements for iron ore, coking coal and scrap supplies
- ✓ Expansion of MMK's raw material base including:
 - construction of a coal-mining complex in the Kuznetsk basin
 - construction of an iron ore mining and processing plant in Russia
 - construction of iron making facilities based on blast furnace-free technologies (DRI etc.)
- \checkmark Establishment of integrated relationships with mining companies in Russia, CIS and overseas
- ✓ Acquisition of mines will be considered only where significant economic and strategic rationale exists



Major efficiency enhancement projects



Integration of corporate IT platform on the basis of Oracle E-Business Suit



Overview

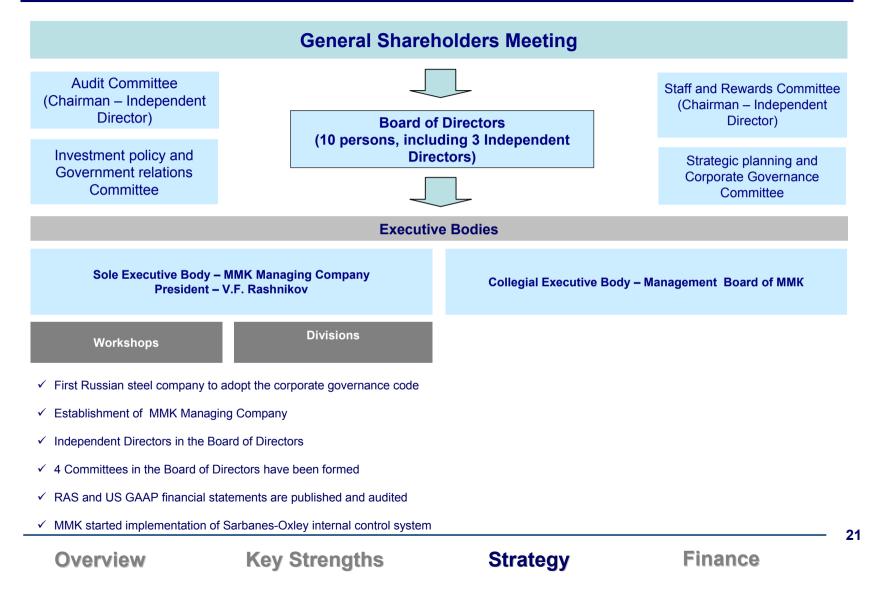
Key Strengths

Strategy

Finance

High Corporate Governance Standards







Company Overview

Key Strengths

Development Strategy



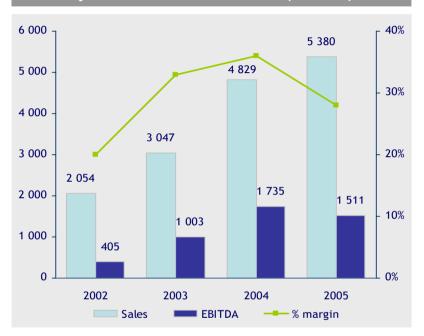
Key Financial Indicators



Financial Highlights (US\$ mln)					
	2003	2004	2005	H1 05	H1 06
Sales	3,047	4,829	5,380	2,695	2,780
% growth EBITDA	48.30% 1,003	58.50% 1,735	11.40% 1,511	819	3.15% 785
% margin	32.90%	35.90%	28.00%	30.39%	28.20%
Net income	608	1,232	947	523	588
Capex	217	407	580	308	310
% of sales	7.10%	8.40%	10.80%	11.43%	11.20%
Operating cash					
flow	585	1,010	1,255	450	660
% EBITDA	58.30%	58.20%	83.10%	54.95%	84.10%
Dividends	5	14	947	483	423
Debt	599	1,235	639	639	875
Cash	824	2,093	1,138	1,138	1,213

Source: US GAAP

Dynamics of Sales and EBITDA (US\$ mIn)



Credit History & Market of Shares



Debt market

	STANDARD &POOR'S	Noody's Investors Service	Fitch Ratings
<u>Initial</u>	B/positive 14/11/01	B1/stable 14/11/01	BB-/stable 03/10/03
<u>Current</u>	BB/stable 02/10/06	Ba3/positive 10/09/03	BB-/stable
<u>Tendency</u>	1	1	08/02/05

In 2002 and 2003 MMK placed two issues of eurobonds for EUR 100 m and US\$ 300 m accordingly in Luxemburg Stock Exchange

Coupon rate and circulation period were 10% and 3 years for EUR 100 m eurobonds, and 8% and 5 years for US\$ 300 m. bonds accordingly

Market of Shares

On December 26, 2005, RTS and MICEX started trading of MMK's ordinary shares

Currently about 1% of shares are in trading

Overview



Key Strengths





Overview

Key Strengths

Strategy

Finance